Q. 1 – Q. 10 carry one mark each & Q.11 - Q.20 carry two marks each.

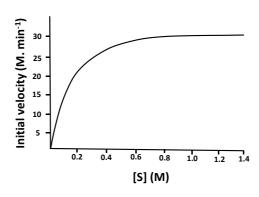
0.1 To which one of the following classes of enzymes does chymotrypsin belong?

(A) Oxidoreductase (B) Hydrolase

(C) Transferase

(D) Isomerase

The substrate saturation profile of an enzyme that follows Michaelis-Menten kinetics is Q.2 depicted in the figure. What is the order of the reaction in the concentration range between 0.8 to 1.4 M?



(A) Zero

(B) Fraction

(C) First

(D) Second

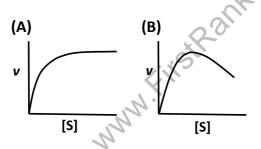
Q.3 Which one of the following conformations of glucose is most stable?

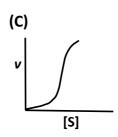
(A) Boat

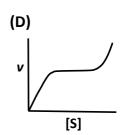
(B) Half Chair

(D) Planar

Which one of the following profiles represent the phenomenon of cooperativity? Q.4







Q.5 Which one of the following amino acids is responsible for the intrinsic fluorescence of proteins?

(A) Pro

(B) Met

(C) His

(D) Trp

0.6 The glycosylation of the proteins occurs in____

(A) glyoxysomes

(B) lysosomes

(C) Golgi apparatus

(D) plasma membrane

www.FirstRanker.com

www.FirstRanker.com

0.7 Which one of the following properties of the myeloma cells is used in the hybridoma technology to generate monoclonal antibody? (A) lack of thymidylate synthase (B) over-expression of hypoxanthine-guanine phosphoribosyl transferase (C) over-expression of inosine 5´-monophosphate cyclohydrolase (D) lack of hypoxanthine-guanine phosphoribosyl transferase The movement of protons through the F_oF₁-ATPase during mitochondrial respiration is 0.8 required for (A) the increase in pH of mitochondrial matrix. (B) changing the conformation of F_0F_1 -ATPase to expel the ATP. (C) importing P_i from inter membrane space. (D) decreasing the affinity of ADP to F_0F_1 -ATPase. 0.9 The number of NADP⁺ molecules required to completely oxidize one molecule of glucose to CO₂ through pentose phosphate pathway is ____ (correct to integer number). Q.10 Measurement of the absorbance of a solution containing NADH in a path length of 1cm cuvette at 340 nm shows the value of 0.31. The molar extinction coefficient of NADH is 6200 M⁻¹ cm⁻¹. The concentration of NADH in the solution is ____ μM (correct to integer Q. 11 – Q. 20 carry two marks each. Q.11 Among the reagents given below which only the combination of reagents will **NOT** break the disulphide bonds in the immuniglobulin molecules? (P) Reduced glutathione (Q) Dithiothritol (R) Sodium dodecyl sulf (S) Methionine (A) R&S (C) P&S (D) Q&R

Q.12 Match the protein elution condition given in **Group I** with the appropriate chromatography matrices from **Group II**.

	Group I		Group II
P	Increasing concentration of sodium chloride	i	Phenyl-Sepharose
Q	Increasing concentration of histidine	ii	Chromatofocusing
R	Decreasing concentration of ammonium sulphate	iii	DEAE-Sephacryl
S	Decreasing concentration of H ⁺	iv	Ni-NTA

(A) P-iii; Q-iv; R-i; S-ii

(B) P-ii; Q-iv; R-i; S-iii

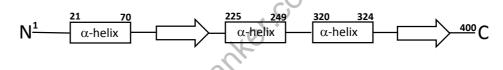
(C) P-i; Q-ii; R-iii; S-iv

(D) P- iv; Q-ii; R-iii; S-i

www.FirstRanker.com

www.FirstRanker.com

- Q.13 Which one of the following is **NOT** a neurotransmitter?
 - (A) Adrenaline
- (B) Glutamate
- (C) Histamine
- (D) Histidine
- Q.14 The type-II hypersensitivity reaction is mainly mediated by_____.
 - (A) IgE
- (B) IgM
- (C) IgA
- (D) T cells
- Q.15 Which one the following reaction mechanisms drives the conversion of low energy 3-phosphoglyceraldehyde to high energy 1,3-bisphosphoglycerate?
 - (A) Oxidation without anhydride bond formation
 - (B) Oxidation coupled with anhydride bond formation
 - (C) Substrate level phosphorylation
 - (D) Formation of carboxylate
- Q.16 A polymerase reaction is carried out for 10 cycles in a volume of 1 ml with 5 molecules of template DNA. Assuming that the efficiency of the reaction is 100 %, the number of molecules of DNA present in 100 µl at the end of the reaction is ____ (correct to integer number).
- Q.17 The secondary structure topology diagram of 400 amino acid long "Protein-X" is depicted in the figure. The start and end amino acid residue numbers of each α-helix are marked. The percentage (correct to integer number) of residue forming α-helix is _____.



- Q.18 An enzyme follows Michaelix Menten kinetics with substrate S. The fraction of the maximum velocity (V_{max}) will be observed with the substrate concentration $[S] = 4K_{\text{m}}$ is _____ (correct to one decimal place). $(K_{\text{m}}$ is Michaelis-Menten constant)
- Q.19 The mass spectrum of benzoic acid will generate the fragment as a base peak (100% relative abundance) of m/z (mass to charge ratio) at ____ (correct to integer number).

www.FirstRanker.com

www.FirstRanker.com

Q.20 The standard free energy (ΔG) values of reactions catalyzed by citrate lyase and citrate synthetase are -670 and -8192 cal/mol, respectively.

Citrate
$$\xrightarrow{\text{Citrate lyase}}$$
 Acetate + Oxaloacetate $\Delta G_1' = -670 \text{ cal/mole}$

Acetyl-CoA + Oxaloacetate +
$$H_2O$$
 $\xrightarrow{\text{Citrate synthetase}}$ Citrate + CoA ΔG_2 ' = -8192 cal/mole

The standard free energy (in cal/mol) of acetyl-CoA hydrolysis is ____ (correct to integer number).

END OF THE QUESTION PAPER

MMM.FirstRanker.com