R07

Set No. 2

## III B.Tech I Semester Examinations, November 2010 PROCESS CONTROL INSTURMENTATION

Common to Instrumentation And Control Engineering, Electronics And Instrumentation Engineering

Time: 3 hours Max Marks: 80

Answer any FIVE Questions All Questions carry equal marks

\*\*\*\*

- 1. Write short notes on:
  - (a) Cavitation.
  - (b) Flashing.

Code No: 07A51004

[8+8]

- 2. (a) Discuss relative advantages and disadvantages of proportional, integral and derivative actions.
  - (b) Discuss the effect of proportional control action on the closed loop response of process. [8+8]
- 3. (a) Realize a hydraulic derivative controller with a neat sketch and explain the operation.
  - (b) Draw the P+I+D electronic controller and derive the expressions for output voltage. [8+8]
- 4. (a) Explain, how a 4-20mA current signal converts into 3-15PSI pressure signal in process industries with neat diagram.
  - (b) Mention the role of the above device in process industries. [10+6]
- 5. (a) What control strategy is needed for improved performance when input and output of a process is affected by significant disturbance?
  - (b) What is compensation in a closed operation? Explain with neat diagram.

|8+8|

- 6. (a) What are multi capacity systems? Give one example and explain why it is called so.
  - (b) Write the differential equation for this system and determine the transfer function. [8+8]
- 7. (a) What is Optimum-tuning control? What are its different approaches?
  - (b) How are the interactions in control being channelized to optimize the control action in a boiler? [8+8]
- 8. A unity feedback system has an open loop transfer function for the unit step input. Compute the ISE, ITSE. Calculate the optimal values for a>0 which minimizes ISE, ITSE.

$$G(s) = \frac{K}{S(S+2a)} \tag{16}$$

\*\*\*\*

R07

Set No. 4

## III B.Tech I Semester Examinations, November 2010 PROCESS CONTROL INSTURMENTATION

Common to Instrumentation And Control Engineering, Electronics And Instrumentation Engineering

Time: 3 hours Max Marks: 80

Answer any FIVE Questions All Questions carry equal marks

\*\*\*\*

- 1. (a) Draw a neat sketch of hydraulic amplifier and explain the operation.
  - (b) A proportional pneumatic controller has equal area bellows. If 3-5 psi signals are used on input and output, find the ratio of  $P_1$ V/S distance that provide 25% proportional band. [8+8]
- 2. (a) What is control valve? List types of control valves. Discuss about any one type of valve in detail with a neat sketch.
  - (b) Elaborate on control valve sizing. What are various steps needed to select control valve size, Explain. [8+8]
- 3. Discuss the tuning of controllers using:
  - (a) Cohen-coon method
  - (b) Zeigler-Nichols method.

[8+8]

- 4. (a) Write short notes on valve positioners.
  - (b) A springless actuator has a diaphragm of 100 sq.in. area, its position operates from 3 to 15 PSI. The cushion pressure is set to 5 PSI. What is the range of thrust loadthatcanbeaccommodated? [8+8]
- 5. (a) What are the different types of process variables?
  - (b) Name all the variables of a liquid heating tank heated by electric current in a heater. [6+10]
- 6. (a) Discuss the effect of an integral control action on the closed loop response of first order process.
  - (b) With a neat sketches, explain the principle of derivative control action. Summarize its characteristics. [8+8]
- 7. (a) When do you propose single loop control schemes? List the different tuning schemes of PID controllers.
  - (b) Explain how decay ratio is used for evaluation of the performance of a process? [8+8]
- 8. (a) What is the effect of external feedback in cascade control system? Illustrate it with suitable example.

R07

Set No. 4

(b) Explain clearly about the tuning of cascade controllers with appropriate examples. [8+8]

CRSTRAIN

\*\*\*\*

3

R07

Set No. 1

[8+8]

## III B.Tech I Semester Examinations, November 2010 PROCESS CONTROL INSTURMENTATION

Common to Instrumentation And Control Engineering, Electronics And Instrumentation Engineering

Time: 3 hours Max Marks: 80

Answer any FIVE Questions All Questions carry equal marks

\*\*\*\*

- 1. (a) With a neat diagram, explain the realization of an electronic two position controller with adjustable neutral zone.
  - (b) List the advantages and disadvantages of pneumatic control systems. [10+6]
- 2. (a) Explain few control schemes in boiler system.
  - (b) Explain the control schemes used in distillation column.
- 3. Explain the following with neat diagrams:
  - (a) Pneumatic booster.
  - (b) Valve positioner. [8+8]
- 4. (a) Discuss the dynamics of thermal temperature process with an example.
  - (b) Explain the single & multi capacity processes with an example. [8+8]
- 5. (a) Explain how controller settings for minimum error integral are obtained?
  - (b) Determine the effective system parameters from the following transient response, and predict the critical frequency and maximum gain  $K_C = 0.6 \ K_C$  max,  $T_R = P_4/2.0$ ;  $T_0 = P_V/8$  [8+8]
- 6. (a) Discuss the relative advantages and disadvantages of various controller modes.
  - (b) A three mode controller has  $K_P = 2.5$ ;  $K_i = 2.5$   $S^{-1}$ ;  $K_d = 2$ sec and  $P_I = 30\%$ . Plot the controller output as function of time for the following error. as shown in figure 1 [8+8]

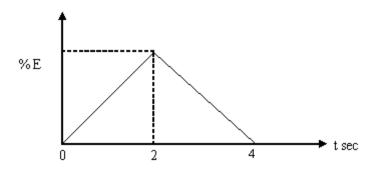


Figure 1:

R07

Set No. 1

7. Find the proper valve coefficient, for pumping a liquid flow rate of 600gal/min with a maximum pressure difference of 55 PSI. The liquid specific gravity is 1.3. [16]

- 8. (a) What is the value of the proportional gain Kc for a pure dead-time system according to the Cohen-Coon settings? Is it reasonable? Explain.
  - (b) Discuss the merits and demerits of optimum settings by trial and error method for PID controller. [8+8]

\*\*\*\*

5

R07

Set No. 3

## III B.Tech I Semester Examinations, November 2010 PROCESS CONTROL INSTURMENTATION

Common to Instrumentation And Control Engineering, Electronics And Instrumentation Engineering

Time: 3 hours Max Marks: 80

Answer any FIVE Questions All Questions carry equal marks

\*\*\*\*

- 1. (a) Explain with a neat sketch, the realization of a hydraulic proportional controller.
  - (b) Derive the expression for output voltage of an electronic derivative controller with a neat sketch. [8+8]
- 2. In the Zeigler-Nichols method, the critical gain was found to be 4.2, and the critical period was 2.21 min. Find the standard settings for,
  - (a) Proportional-mode control,
  - (b) PI control, and
  - (c) PID control.

Code No: 07A51004

[4+6+6]

3. (a) Write the differential equations for the following level process and hence derive the transfer function of the system. as shown in figure 2

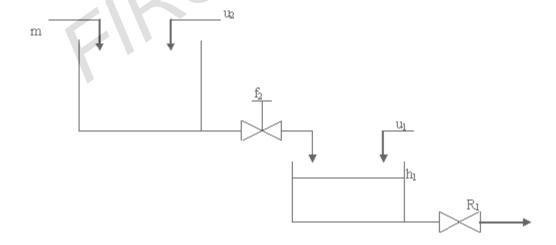


Figure 2:

- (b) Say whether the above systems is interacting or non interacting systems, give time constants. [12+4]
- 4. (a) Explain the method of boiler level control using cascade operation.
  - (b) Explain the control of boiler level using feed forward operation. [8+8]

R07

Set No. 3

5. (a) Write short notes on Hydraulic actuators.

Code No: 07A51004

- (b) A hydraulic system uses a working piston of radius 6cm and forcing piston of radius 1cm.
  - i. Find the working force resulting from 200N applied force
  - ii. Find the hydraulic pressure.

[8+8]

- 6. (a) What is anticipatory control action? Describe with an equation. Summerize the characteristics.
  - (b) A PD controller has  $K_P = 2.0$ ;  $K_D = 2 \text{sec}$ ;  $P_O = 40\%$ . Plot the controller output for the following as shown in figure 3 input. [8+8]

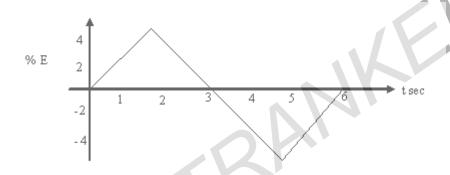


Figure 3:

- 7. (a) List the different simple performance criteria and explain each.
  - (b) A unit feedback system has the forward path transfer function  $G(s) = \frac{K}{S(S+a)}$ . Determine the value of 'a' which minimizes the ISE by taking K as constant. [8+8]
- 8. A valve discharges from a tank with a head of 20ft. of water to a tank with a head of 10ft. and maximum flow rate is 100gpm. what should be the size of the valve?

  [16]

\*\*\*\*